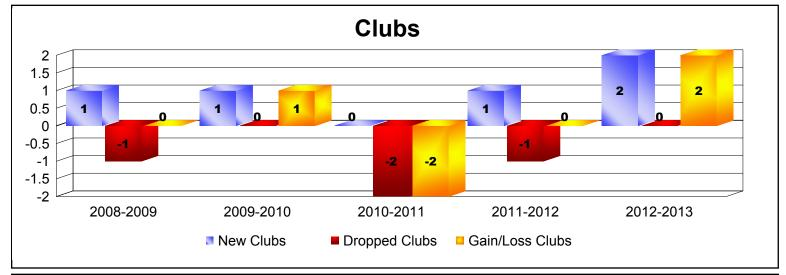
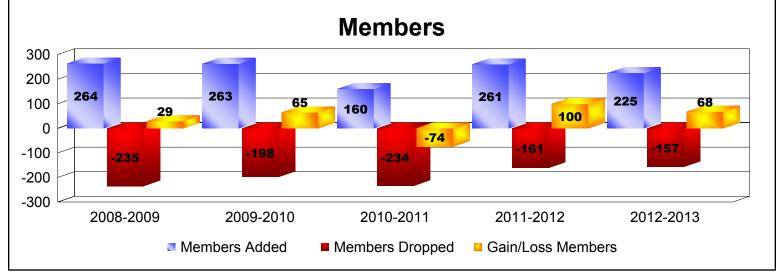
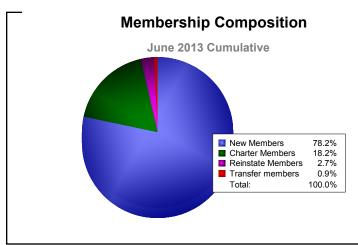
District LC 6

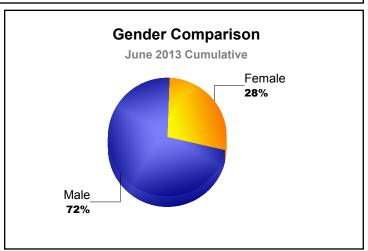
As of June 2013 Cumulative

Year	New Clubs	Dropped Clubs	Gain/ Loss Clubs	New Members	Charter Members	Reinstate Members	Transfer Members	Total Member Added	Total Members Dropped	Gain/ Loss Members
2008-2009	1	-1	0	192	23	46	3	264	-235	29
2009-2010	1	0	1	227	20	7	9	263	-198	65
2010-2011	0	-2	-2	141	0	14	5	160	-234	-74
2011-2012	1	-1	0	207	23	26	5	261	-161	100
2012-2013	2	0	2	176	41	6	2	225	-157	68
Average	1	-1	0	189	21	20	5	235	-197	38









MBR0065 Page 1 of 1 9/12/2013 11:21:51AM